Building a MicroProfile and Jakarta EE application with Open Liberty

& OpenJ9

Jamie Lee Coleman

Software Developer/Advocate

Twitter: @jamie_lee_c

LinkedIn: jamie-coleman




JAKARTA EE OpenJ9

Demo Environment

Skills Network Labs

Skills Network Labs





Welcome to IBM Developer Skills Network to access cloud-hosted guides

The Open Liberty cloud-hosted guides run on the IBM Developer Skills Network. To prevent improper use, we require you to sign into the network to access the guides. You can sign in with an IBM Development Skills Network account or through one of the following single sign-on providers.

First time here? Create an IBM Developer Skills Network account.

Email	
The email address	you used to register with IBM Developer Skills Network
Password	
Need help loggi	ng in?
	Sign in



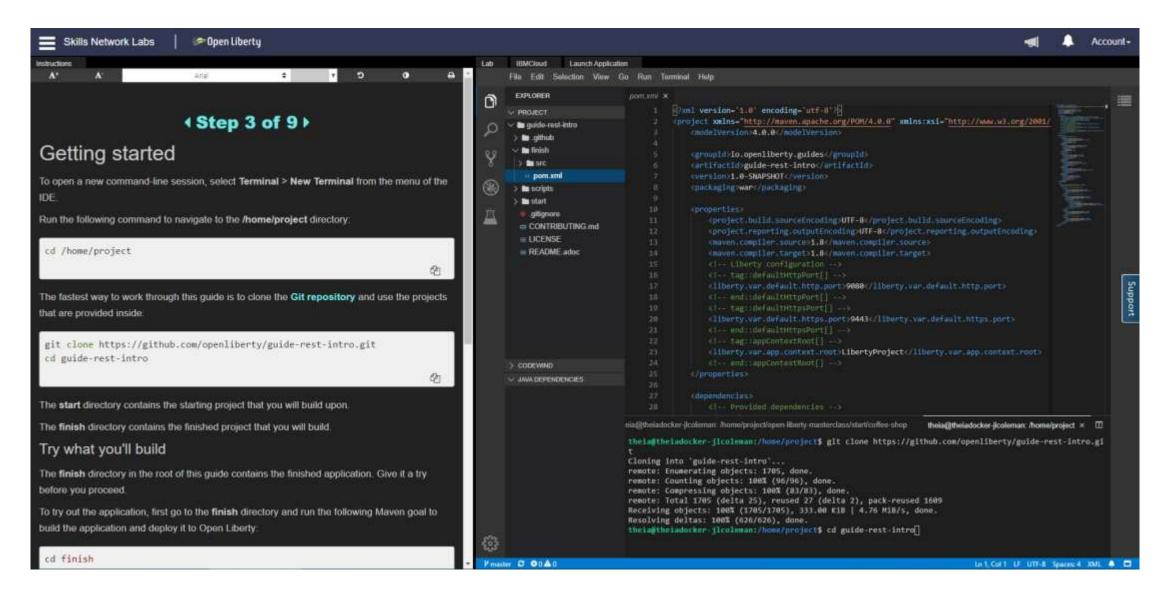
By signing in, I acknowledge that I understand how IBM Developer Skills Network is using my basic personal data, and that I am at least 16 years of age. Our Privacy Notice provides more details.

Community Privacy Terms of use Accessibility

If you have any questions, send an email to openliberty@groups.io.

© Copyright IBM Corp. 2021. All rights reserved except where noted, edX, Open edX and their respective logos are registered trademarks of edX Inc.

Skills Network Labs



A Full Open Stack

A Full Open Stack

MicroProfile

Jakarta EE

Open Liberty

OpenJ9




Eclipse MicroProfile

What is MicroProfile?

- Eclipse MicroProfile is an open-source community specification for Enterprise Java microservices
- A community of individuals, organizations, and vendors collaborating within an open source (Eclipse) project to bring microservices to the Enterprise Java community

microprofile.io





MicroProfile Contributors



























MicroProfile Vendors/Implementations



















MicroProfile 4.1 Stack

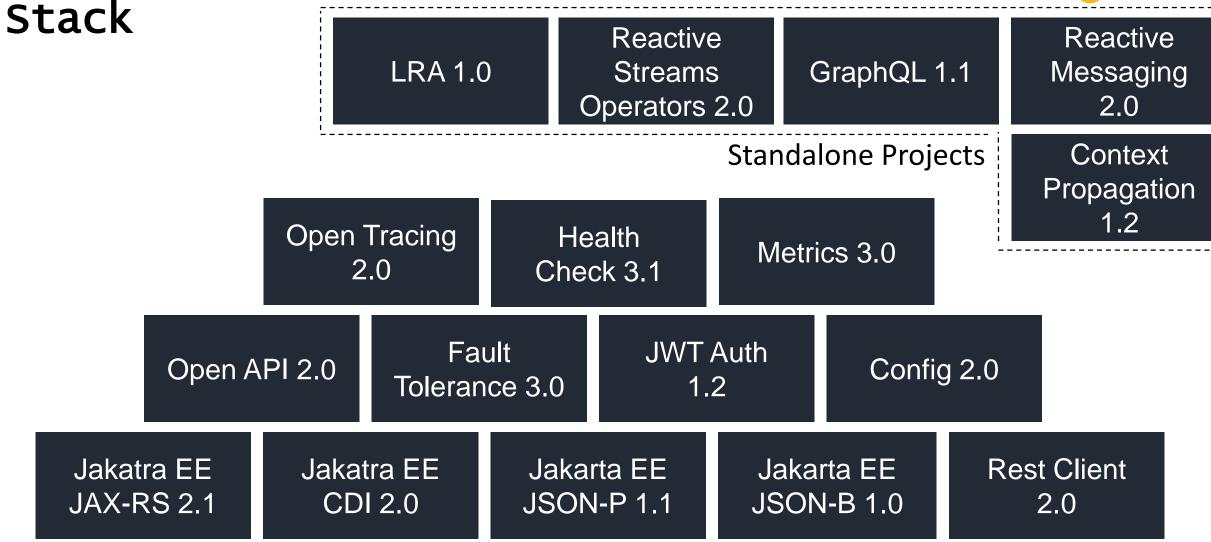




https://developer.ibm.com/components/open-liberty/series/what-is-microprofile/

MicroProfile 4.1





Open Liberty Overview



Open Liberty Overview

Focus on code

Easy to make fast and iterative changes

Easy to write tests

True-to-production testing (as much as possible)

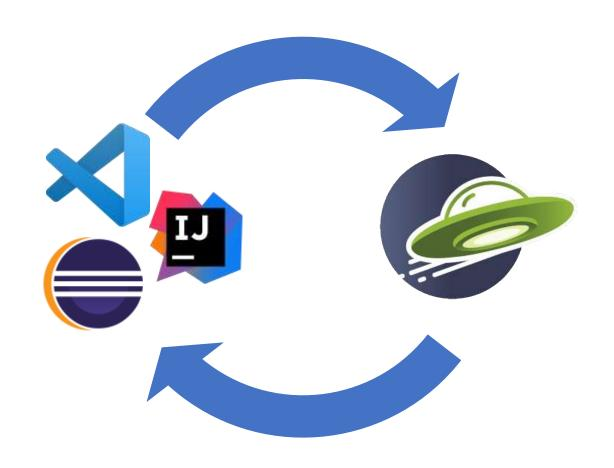
Ready for containers

Not-in-your-way tools and flexibility


Developer Experience: dev mode

- Boosts developer productivity
- Immediate feedback for code and config changes
- No re-build necessary

mvn liberty:dev

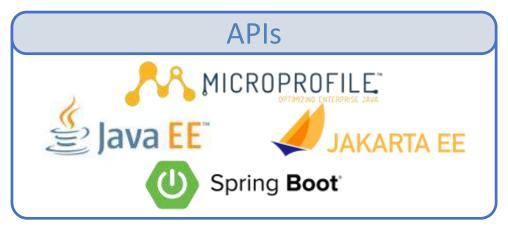


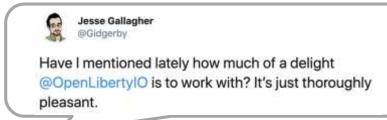
Developer productivity













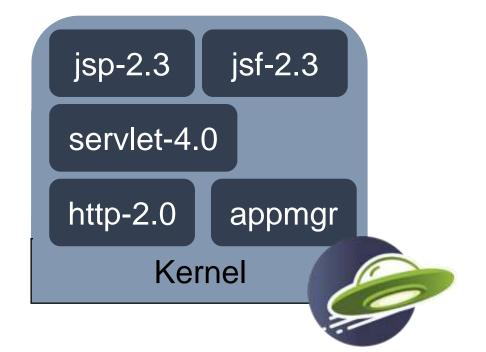


Just Enough Application Server

You control which features are loaded into each server instance



<feature>jsf-2.3</feature>



API Support

- First shipped in WAS 8.5 in 2012
 - Servlet + JSP + JPA
- Web Profile 6 in 2014
- Java EE 7 in 2016 first commercial product to certify
- Java EE 8 in 2018 first to certify
- Jakarta EE 8 in 2019 first to certify
- Eclipse MicroProfile first to deliver 1.0-1.4, 2.0-2.1, 3.0





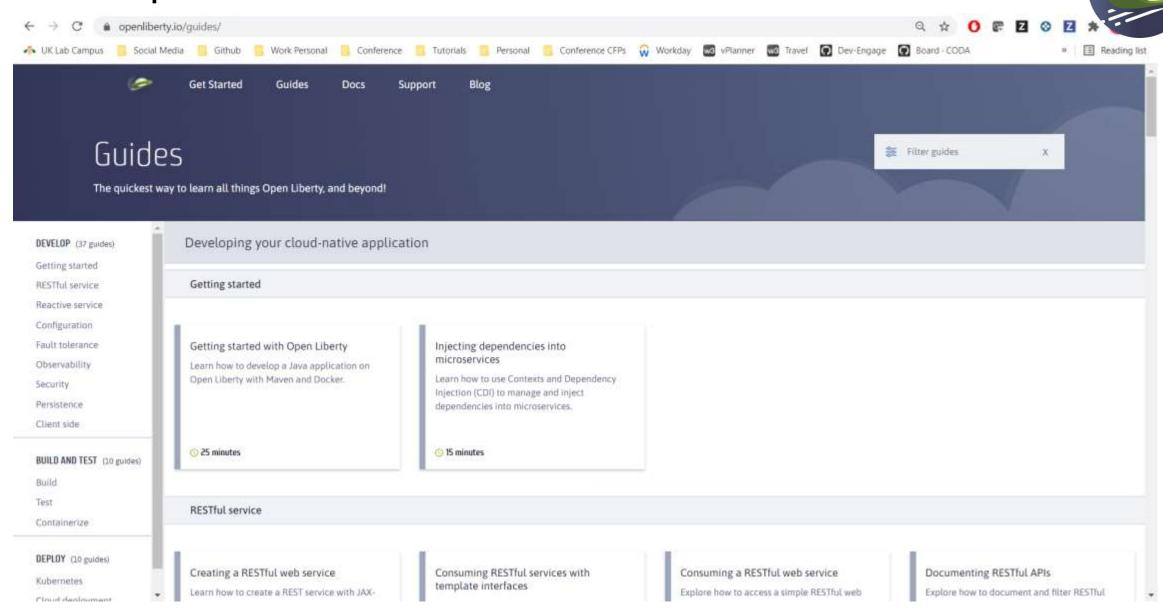



Liberty Zero Migration

- Zero config migration
 - Write once, run forever
- Zero app migration
 - No behavior changes in existing features
 - New behaviors in new features
- Choose your Java
 - Java 14, 11, 8
 - AdoptOpenJDK
 - IBM
 - OpenJDK
 - Oracle

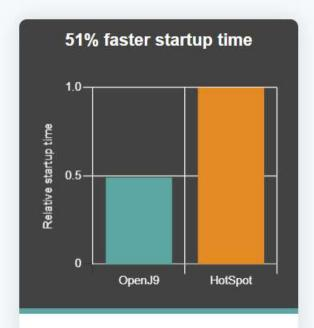


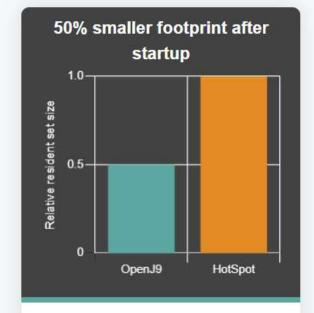
Developer-Oriented Docs & Guides

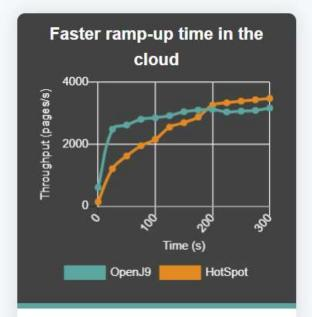


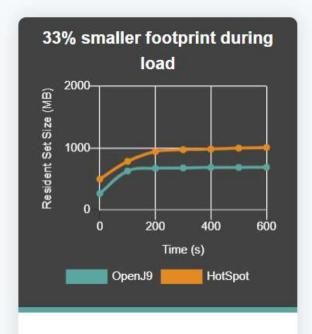


Overview of OpenJ9









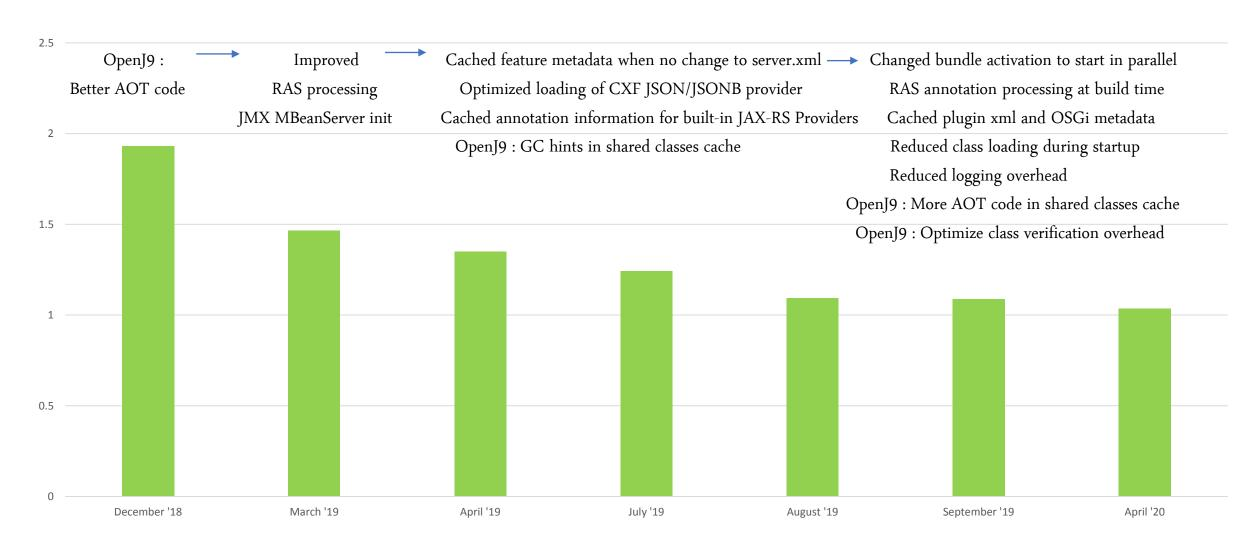
By using shared classes cache and AOT technology, OpenJ9 starts in roughly half the time it takes HotSpot.

After startup, the OpenJ9 footprint is half the size of HotSpot, which makes it ideal for cloud workloads.

OpenJ9 reaches peak throughput much faster than HotSpot making it especially suitable for running short-lived applications. Consistent with the footprint results after startup, the OpenJ9 footprint remains much smaller than HotSpot when load is applied.

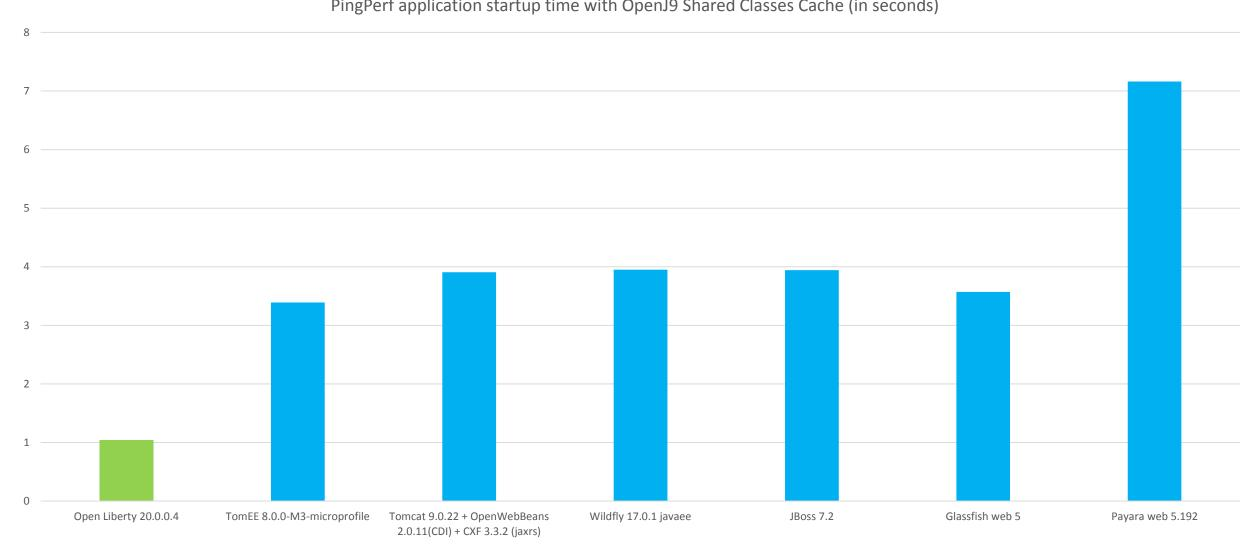
Open Liberty with OpenJ9: the road to one second startup time

2018-2020 Progression of OpenLiberty+OpenJ9 startup time (seconds)



Open Liberty startup time comparison (using OpenJ9 JVM)

PingPerf application startup time with OpenJ9 Shared Classes Cache (in seconds)



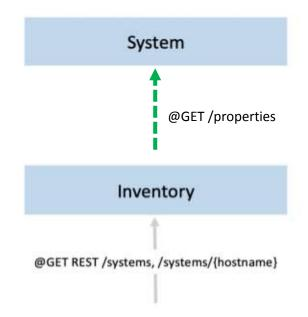
Lab 1 RESTful Services

Lab's Application

Two microservices: System and Inventory.

- The system service returns the system property information for a specific host: http://localhost:9080/system/properties
- The inventory service tracks the the number of systems you have and it invokes the system service to retrieve information about a system:

http://localhost:9080/inventory/systems





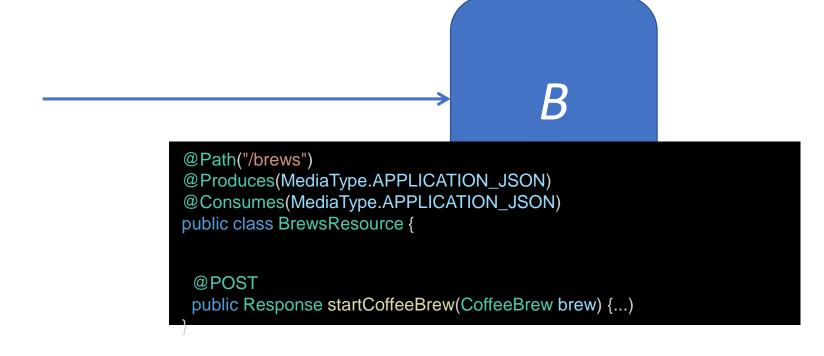
MicroProfile 4.1 Stack



MicroProfile Core Technologies



JAX-RS



MicroProfile Core Technologies



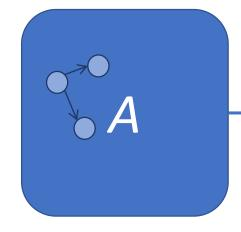
JSON-B & JSON-P

```
public class CoffeeBrew {

private CoffeeType type;

public CoffeeType getType() {
    return type;
}

public void setType(CoffeeType type) {
    this.type = type;
}
```





```
@POST
@Consumes(MediaType.APPLICATION_JSON)
public Response startCoffeeBrew(CoffeeBrew brew) {
   CoffeeType coffeeType = brew.getType();
```

https://openliberty.io/docs/ 21.0.0.6/json-p-b.html

Time To Code



To get started visit the following URL in your browser:

https://openliberty.skillsnetwork.site/cloudnative-java-made-easy-microprofile-jakarta-ee

Lab 2

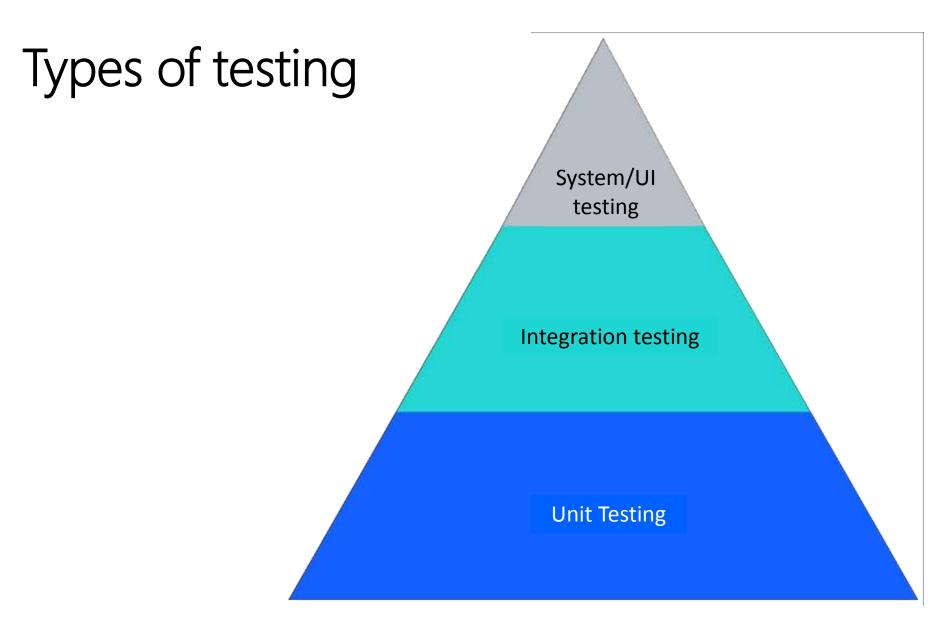
True to Production

Testing

Why do we write automated tests?



To have confidence that our applications work the way we want them to!



What we have time Manual Testing if I have to do time and remember Integration testing **Unit Testing**

Problem with just using Unit tests

- ✓ Tap turns on
- Tap turns off
- Drain works
- Sink does not overflow





THE TWELVE-FACTOR APP

- 1. Codebase
- 2. Dependencies
- 3. Config
- 4. Backing Services
- 5. Build, Release, Run
- 6. Stateless Processes

- 7. Port Binding
- 8. Concurrency
- 9. Disposability
- 10. Dev-Prod Parity
- 11. Logs
- 12. Admin processes

Dev-Prod Parity

Keep development, staging, and production as similar as possible Comprised of three common issues:

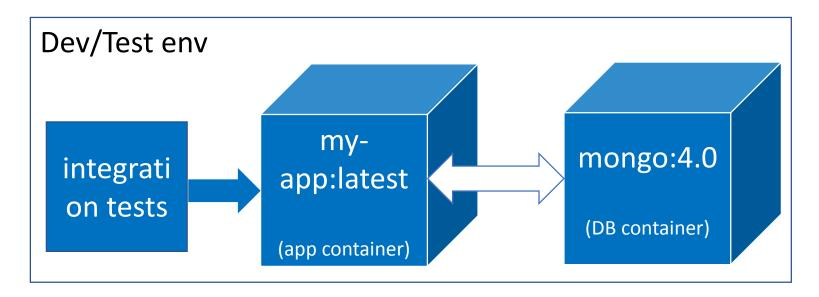
- The time gap
- The personnel gap
- The tools gap

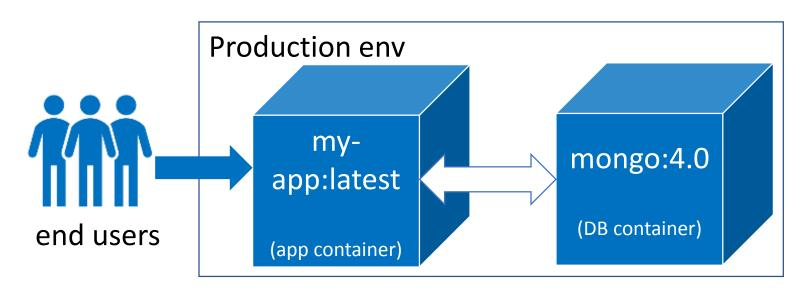
"The twelve-factor developer resists the urge to use different backing services between development and production, even when adapters theoretically abstract away any differences in backing services."

IT WORKS ON MY MACHINE

Testcontainers

- Integration tests that are easy to setup, write, and run
- Test your apps the same way they run in production
- Tests are portable to any compatible implementation:
 - Liberty
 - Wildfly
 - Payara
 - TomEE
 - etc...





MicroShed Testing

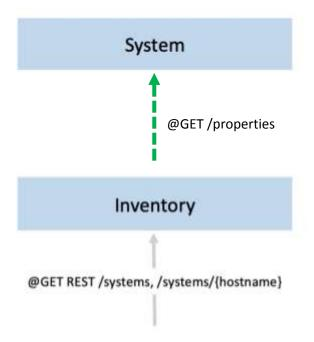
- Integration tests that are easy to setup, write, and run
- Test your apps the same way they run in production...in Containers
- Can run multiple containers on same network (e.g. test DB integration)
- http://microshed.org/microshed-testing/



```
@MicroShedTest
public class MyTest {
    // Search for Dockerfile.
    // Start app in Container.
    // Wait for Container before running tests.
    @Container
    public static MicroProfileApplication app
        = new MicroProfileApplication()
              .withAppContextRoot("/myservice");
    // Inject JAX-RS REST Client
    @Inject
    public static MyService mySvc;
    // A test method like any other
   @Test
    public void testMyService() {
```

Aims for Module 2:

 Learn how to run the tests in trueto-production environments by using containers with MicroShed Testing.



Time To Code



To get started visit the following URL in your browser:

https://openliberty.skillsnetwork.site/cloudnative-java-made-easy-microprofile-jakarta-ee


Application considerations for cloud deployments



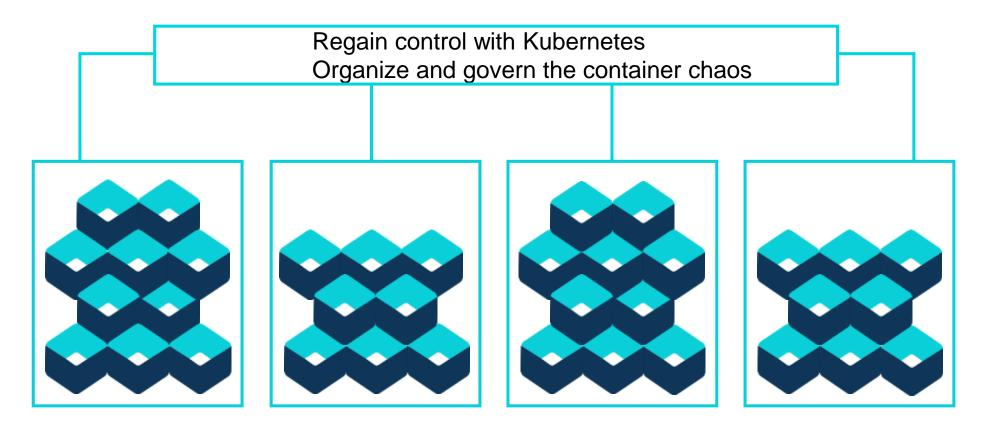




Containers are not enough!



Kubernetes















Lab 3: Health or Configuration



MicroProfile with Kubernetes

Config

kubectl create configmap greeting-config --from-literal message=Greetings...

env:

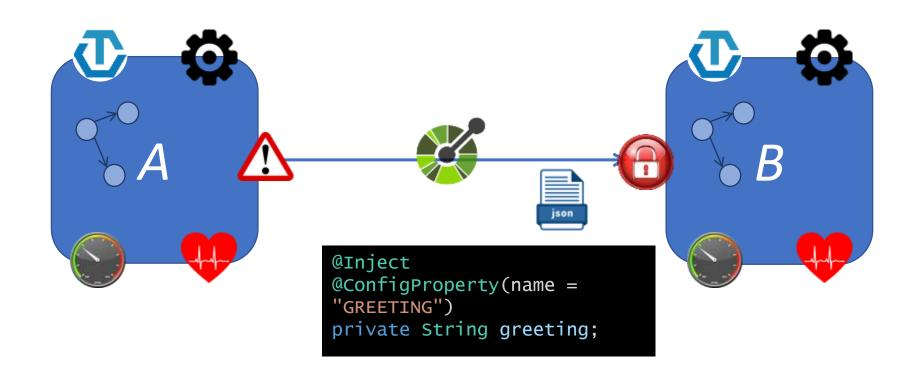
- name: GREETING

valueFrom:

configMapKeyRef:
name: greeting-

config

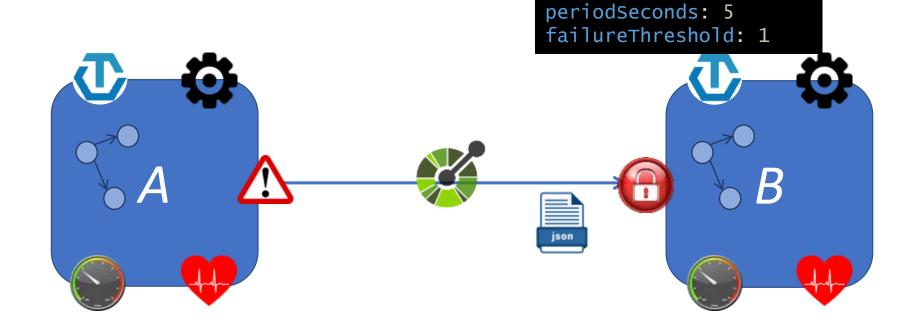
key: message





MicroProfile with Kubernetes

Health



readinessProbe:

initialDelaySeconds:

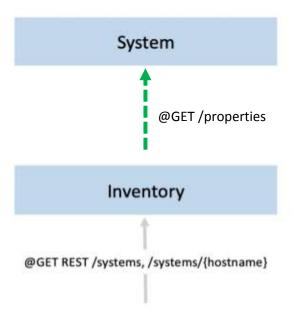
path: /health

httpGet:

port: 9080

Aims for Module 3

- Learn how to use MicroProfile Health to report the health status of microservices and take appropriate actions based on this report.
- Learn how to externalize and inject both static and dynamic configuration properties for microservices using MicroProfile Config.



Time To Code



To get started visit the following URL in your browser:

https://openliberty.skillsnetwork.site/cloudnative-java-made-easy-microprofile-jakarta-ee

Recap

MicroProfile

- No vendor lock in
- Full set of cloud ready APIs
 - Config
 - Health
 - Metrics
 - Fault Tolerance
 - ...
- Big community

Open Liberty

- Modular Application server
- Light weight
- Easy to configure
- Jakarta EE 8 certified
- Production ready
- Official Docker images available
- Optimized for development

All Open Source!

Jakarta EE

- Open-source Enterprise Java APIs
- No vendor lock-in
- Big community

Open J9

- Low memory footprint
- Fast startup time
- High application throughput
- Smoother ramp-up in the cloud
- Easy to use Docker images







Links and Materials

MicroProfile

- MicroProfile Starter: https://start.microprofile.io/
- What is MicroProfile? https://developer.ibm.com/components/openliberty/series/what-is-microprofile/
- MicroProfile Homepage: https://projects.eclipse.org/proposals/eclipse-microprofile

Open Liberty

- Open Liberty Site: https://openliberty.io/
- Open Liberty Guides: https://openliberty.io/guides
- Open Liberty Docs: https://openliberty.io/docs

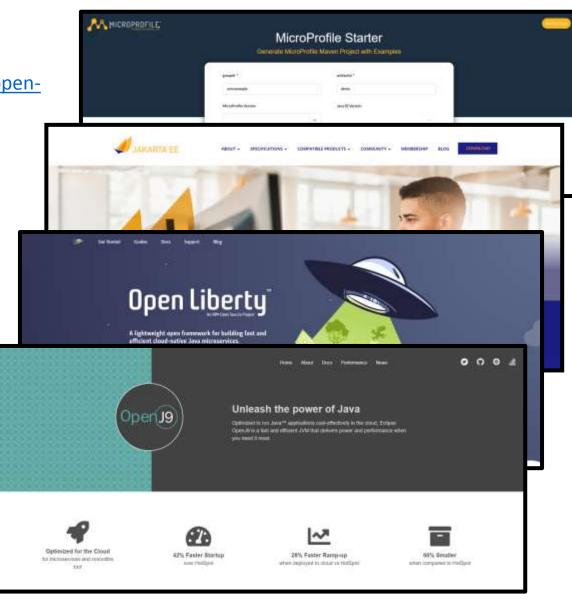
OpenJ9

- OpenJ9 Homepage: https://www.eclipse.org/openj9/
- OpenJ9 Docker Downloads Page: https://hub.docker.com/u/adoptopenjdk
- OpenJ9 Docs: https://www.eclipse.org/openj9/docs/

Jakarta EE

- Jakarta EE Homepage: https://jakarta.ee/
- Jakarta EE Blog: https://jakartablogs.ee/

All Open Source!



Thank you

Jamie Lee Coleman Software Developer/Advocate Twitter: @jamie_lee_c LinkedIn: jamie-coleman

